

INFORMATION AND SOFTWARE TECHNOLOGY

www.elsevier.com/locate/infsof

Information and Software Technology 50 (2008) 860-878

Motivation in Software Engineering: A systematic literature review

Sarah Beecham a,*, Nathan Baddoo a, Tracy Hall Hugh Robinson b, Helen Sharp b

^a School of Computer Science, University of Hertfordshire, College Lane Campus, Hatfield, Hertfordshire AL10 9AB, UK
^b Department of Computing, Faculty of Mathematics and Computing, The Open University, Walton Hall, Milton Keynes, MK7 6AA, UK

Received 13 July 2007; accepted 29 September 2007 Available online 17 October 2007

Abstract

Objective: In this paper, we present a systematic literature review of motivation in Software Engineering. The objective of this review is to plot the landscape of current reported knowledge in terms of what motivates developers, what de-motivates them and how existing models address motivation.

Methods: We perform a systematic literature review of peer reviewed published studies that focus on motivation in Software Engineering. Systematic reviews are well established in medical research and are used to systematically analyse the literature addressing specific research questions.

Results: We found 92 papers related to motivation in Software Engineering. Fifty-six percent of the studies reported that Software Engineers are distinguishable from other occupational groups. Our findings suggest that Software Engineers are likely to be motivated according to three related factors: their 'characteristics' (for example, their need for variety); internal 'controls' (for example, their personality) and external 'moderators' (for example, their career stage). The literature indicates that de-motivated engineers may leave the organisation or take more sick-leave, while motivated engineers will increase their productivity and remain longer in the organisation. Aspects of the job that motivate Software Engineers include problem solving, working to benefit others and technical challenge. Our key finding is that the published models of motivation in Software Engineering are disparate and do not reflect the complex needs of Software Engineers in their career stages, cultural and environmental settings.

Conclusions: The literature on motivation in Software Engineering presents a conflicting and partial picture of the area. It is clear that motivation is context dependent and varies from one engineer to another. The most commonly cited motivator is the job itself, yet we found very little work on what it is about that job that Software Engineers find motivating. Furthermore, surveys are often aimed at how Software Engineers feel about 'the organisation', rather than 'the profession'. Although models of motivation in Software Engineering are reported in the literature, they do not account for the changing roles and environment in which Software Engineers operate. Overall, our findings indicate that there is no clear understanding of the Software Engineers' job, what motivates Software Engineers, how they are motivated, or the outcome and benefits of motivating Software Engineers.

© 2007 Elsevier B.V. All rights reserved.

Keywords: Motivation; Software Engineering; Software Engineer; Characteristics; Personality; Systematic literature review

1. Introduction

In this paper, we present findings from our systematic literature review on motivation in Software Engineering (SE). Since Bartol and Martin's literature review in [2] no comprehensive body of research has been published to pro-

E-mail address: S.Beecham@herts.ac.uk (S. Beecham).

vide a complete picture of the available material on motivation in Software Engineering. By updating work in this area we help SE managers, Software Engineers and interested researchers to determine the current state of research in Software Engineering motivation. Our systematic approach to analysing published studies enables us to identify reliably where the literature has recurring themes, where it presents conflicting findings, and where are there gaps in the existing body of work.

^{*} Corresponding author.

Motivation in Software Engineering is reported to have the single largest impact on practitioner¹ productivity [4] and software quality management [34], and continues to be 'undermined' and problematic to manage [37]. While there is increasing recognition amongst practitioners and the academic community that motivation is an important issue, no systematic literature review has been undertaken to bring together the published work of motivation in a Software Engineering setting [35].

Motivation is increasingly cited as a particularly pernicious people problem in Software Engineering. In DeMarco and Lister's [19] survey, motivation was found to be one of the most frequently cited causes of software development project failure. The Standish Report [42] amplifies this finding by reporting that having access to competent, hard working and focused staff is one of ten success criteria for software projects. As McConnell [34] points out,

"Motivation is a soft factor: It is difficult to quantify, and it often takes a back seat to other factors that might be less important but are easier to measure. Every organisation knows that motivation is important, but only a few organisations do anything about it. Many common management practices are pennywise and pound-foolish, trading huge losses in motivation and morale for minor methodology improvements or dubious budget savings."

Some studies in this area suggest that conventional approaches to motivation within the industry might be outdated. They have concentrated on rewards and recognition, e.g. [38], whereas some experts have identified Software Engineers as having a distinctive personality profile [6] that are instead motivated by the nature of the job, e.g. technical success and challenging technical problems [43,39].

Given the importance of motivating Software Engineers, we conduct a systematic literature review of what motivates Software Engineers and whether Software Engineers are indeed a homogeneous group with similar needs. A systematic literature review evaluates and interprets all available research relevant to a particular research question or topic area. It aims to present an evaluation of the literature relative to a research topic by using a rigorous and auditable methodology. We have followed guidelines derived from those used by medical researchers, adapted and applied by Kitchenham et al. [30,31] to reflect the specific problems of Software Engineering research. We summarise evidence that establishes what motivates Software Engineers and how existing theoretical frameworks represent motivation in Software Engineering. We look to the literature to answer five research questions:

RQ1: What are the characteristics of Software Engineers? RO2: What (de)motivates Software Engineers to be more

RQ2: What (de)motivates Software Engineers to be more (less) productive?

RQ3: What are the external signs or outcomes of (de)motivated Software Engineers?

RQ4: What aspects of Software Engineering (de)motivate Software Engineers?

RQ5: What models of motivation exist in Software Engineering?

In this review, the literature often characterises Software Engineers (SEs) as a homogeneous group of high achievers [9,6]. These studies suggest that Software Engineers are somehow different to non-Software Engineers, a view reinforced by Wynekoop and Walz [44] who found "important differences in personalities exist between IS employees and the general population". On the other hand, Ferratt and Short [22] question the existence of differences between IT and non-IT employees. They found that IT employees (including IT managers) within the technical–professional sub-occupations were not more motivated by achievement needs than corresponding subgroups of non-IT employees. Although they did find that meaningful work was the highest motivator for these IT subgroups.

Couger and Zawacki's [9] seminal work on motivation in software engineering was conducted over 20 years ago. Yet, this work has been used throughout the period of this review as the central model of Motivation in Software Engineering. The environment for software engineering has changed considerably since that time, e.g. with the increase in outsourcing, open source development, new technical concepts and languages, new lightweight development methods and so on. So, in this review we consider whether this work is still as valid as it was.

This paper is organised as follows. In Section 2, we describe the method we used for our systematic literature review, this involves producing and following rules in a protocol that is independently validated. We also report on the quality of the included papers in this section. Section 3 presents results of our synthesis of the literature, including geographical spread, temporal aspects and publication details. Section 4 reports the results of our synthesis of identified themes based on our five research questions. In Section 5 we discuss our key findings. Section 6 presents some limitations of this study, in Section 7 we give suggestions for further research and finally in Section 8 we present our conclusions.

2. Methods

2.1. Introduction

In accordance with systematic review guidelines [30] we take the following steps:

- 1. Identify the need for a systematic literature review [35]
- 2. Formulate review research question(s)

¹ The way Software Engineer (as a practitioner) and Software Engineering (as a field) have been referred to over the 26 years covered in this study has evolved significantly. IT, IS, SE, analysts, developers, programmers are examples of some of the terms used for the practitioner role/field. In this survey, we use the term 'Software Engineer' (SE) to refer to any of these roles and Software Engineering to refer to the field. However, when quoting or referring to a particular paper, we use the term used in the study.

- 3. Carry out a comprehensive, exhaustive search for primary studies
- 4. Assess and record the quality of included studies
- 5. Classify data needed to answer the research question(s)
- 6. Extract data from each included study
- 7. Summarise and synthesise study results (meta-analysis)
- 8. Interpret results to determine their applicability
- 9. Write-up study as a report.

These steps are detailed in our protocol (See [3] or http://homepages.feis.herts.ac.uk/ ~ ssrg/MOMSEProto.htm). To ensure we did not overlook any important material, additional searches were performed directly on key conference proceedings, journals and authors. Also, corresponding authors of main texts were e-mailed directly to find out whether they had any material in press. Furthermore we conducted secondary searches based on references found in our primary studies. All researchers were prompted to record additional references for follow up work on the primary study 'results' form.

2.2. Pilot study

We developed our protocol by running three separate pilot studies involving four researchers who performed searches based on rules given in the protocol. Our first pilot study uncovered several problems with the protocol which proved too complex and time-consuming to administer within reasonable timescales; changes were implemented iteratively and two further pilots were conducted to fully test the process. The pilot studies served to:

- a) reduce the complexity of the process by adapting Endnote to record all quantitative details about the study, demographics, decision stages, and status;
- b) clarify and re-word our research questions;
- c) create a traceable process where we can identify the source of each study;
- d) increase the number of search terms to include known studies;
- e) create a repeatable measure of study quality;
- f) refine a 'results' form to record how study directly answers our research question(s);
- g) scope the review, e.g., the initial list of 2,000 papers included many studies on cognitive motivation and gender differences that for pragmatic reasons we excluded from our review, whereas the pilot highlighted some studies on employee retention and turnover that we included in our review.

The resulting protocol was peer reviewed by Professor Barbara Kitchenham, an independent expert in systematic review development in Software Engineering. This external validation gave us additional confidence in the final 'working' version of the protocol.

2.3. Search terms

Our five research questions contain the following key words:

"Software Engineer, Software Engineering, Motivation, De-Motivation, Productive, Characteristics, outcome, Model". A list of synonyms was constructed for each of these words, as in the example for research question 1 which contains keywords 'Software Engineer' and 'Characteristics':

keywords ((engineer* OR developer* OR professional* OR programmer* OR personnel OR people OR analyst* OR team leader* OR project manager* OR practitioner* OR maintainer* OR designer* OR coder* OR tester*) AND characteristic* OR types OR personality OR human factors OR different OR difference* OR psychology OR psychological factors OR motivator* OR prefer* OR behavio*r*)

Our lists of search terms were adapted to match each research question and the individual requirements of each of the search engines on our resource list; some search engines allowed Boolean searches, some did not, some allowed nesting, whereas others did not. For this reason we created tables of search terms for each search engine.

2.4. Resources searched

The following databases were searched using the key words noted in the 'search terms' section above:

- ACM Digital library
- EI Compendex
- Google scholar
- IEEE Explore
- Inspec
- ISI Web of Science
- ScienceDirect
- UH University's electronic library (voyager.herts.ac.uk)

To ensure we did not overlook any important material, additional searches were performed directly on key conference proceedings, journals and authors. Also, corresponding authors of main texts were e-mailed directly to find out whether they had any material in press. Furthermore we conducted secondary searches based on references found in our primary studies. All researchers were prompted to record additional references for follow up work on the primary study 'results' form.

2.5. Document selection

The selection of material for our SLR is based on the following inclusion and exclusion criteria:

We include texts that:

- directly answer any one or more of our research questions;
- were published in years: 1980 June 2006;

- relate to any practitioner directly producing software;
- focus on de-motivation as well as motivation;
- use students to study motivation to 'develop' software;
- focus on culture in terms of how IT personnel are motivated in different countries or in different software environments (e.g. Open Source Systems, Agile, traditional);
- focus on 'satisfaction' in Software Engineering. We include satisfaction as it is often used to measure Software Engineer motivation. For example, satisfaction is considered in great detail in the Job Diagnostics Survey for Data Processing Personnel (JDS/DP) tool [8] that is used extensively to measure Software Engineer motivation.

We exclude texts

- in form of books and overhead presentations;
- relating to cognitive behaviour;
- external to Software Engineering;
- focussing on company structures and hierarchies unless expressly linked to the individual engineer's motivation;
- on motivating students to learn even if they are IT students;
- Opinion pieces, viewpoints or purely anecdotal.
- on software managers (e.g. Chief Information Officers) not directly producing the software
- on IT group/team dynamics that look at groups rather than individual motivation
- on gender differences (too low level)

2.5.1. Repeated studies

Before accepting a paper into the review we check for repeated studies to ensure there is no duplication; for example if the same study is published in two different journals with different first authors, only one study would be included in the review; usually the most comprehensive study or the most recent study. Before accepting a paper into the review we check for repeated studies to ensure there is no duplication. For example, if the same study is published in two different journals with different first authors, only one study would be included in the review. Where we need to make this choice, we include the most comprehensive study or the most recent study.

2.6. Study Quality Assessment Checklists

Each accepted study is assessed for its quality against a checklist (Tables 1 and 2). The assessment measures were agreed by the team of experienced researchers and validated by our independent reviewer. However, the scoring is a heuristic only - to be used as a guide where no study is rejected on the basis of its quality score. For a fair comparison across studies we normalised the data by recording the percentage score.

Quality scores for the 92 papers are given in Table 3:

2.7. Data extraction and synthesis

We used Endnote version 9 (www.endnote.com) to record reference details for each study. How each study answers the research question(s) was recorded on a separate results form. We synthesised the data by identifying themes emanating from the findings reported in each accepted paper. These identified themes gave us the categories reported in our results section. In our results section we present frequencies of the number of times each theme is identified in different studies. We give each occurrence the same weight. The frequencies merely reflect how many times a given characteristic or motivator is identified in different papers, not how important it may be.

Sensitivity analyses were performed on these studies based on population, location, year and type of study. The sensitivity analyses gave us information on where the data might be biased. They are also reported in our results section. Our protocol provides full details of this process.

Table 2 Criteria for assessing empirical studies

Data collection Method	Score (Sample No)
Questionnaire/ Survey	Unit = 1 person $ <5 = 0; 5 < 50 = .5; >50 = 1$ (dependent on depth)
Face to face interviews	Unit = 1 person $ <3 = 0; 3 - 5 = .5; >5 = 1$ (dependent on depth)
Observation	Unit = 1 person $ <3 = 0; 3 - 5 = .5; >5 = 1$ (dependent on depth)
Focus Groups	Unit = Group $ <3 = 0; 3 - 5 = .5; >5 = 1$ (dependent on depth)

Table 1 Quality Assessment

Assessment criteria	Score	Response options for Score
Does study report clear, unambiguous findings based on evidence		Yes = 1/No = 0
& argument?		
Is sample unbiased?		Random Sample = $1/Non$ -random sample = $.5$ Not representative = 0
Could you replicate study?		Yes = 1/No = 0
Number of participants?		See scores -Table 2 Sample size :
For a questionnaire, what is the response rate?		No response rate given = 0 Over $80\% = 1/\text{Under } 20\% = 0/\text{Between} = .5$
Is the paper well/appropriately referenced? Yes = $1/Moderately = .5/No = 0$		Yes = 1/Moderately = .5/No = 0
%		Enter % score in Quality assessment field in Endnote

Table 3 Quality scores of Accepted Papers

QUALITY (scores)				Total		
	Poor (<26%)	Fair (26%-45%)	Good (46%-65%)	Very Good (66%-85%)	Excellent (>86%)	
Number of Studies Percentage of papers	6 ~6.5%	10 ∼10.5%	32 ~35%	32 ~35%	12 ~13%	92 100%

Over 82% of papers included in our literature review have quality scores that are good to excellent.

2.8. Document Retrieval

Our searches elicited over 2000 references. Evaluating the title and abstract enabled us to reject approximately 1500 of these. We then looked at 519 papers in full to establish a final list of 92 papers. The different stages involved in the selection process are shown in Table 4.

2.9. Validation

We performed two validation exercises:

(A) Inter-rater reliability: We ran an inter-rater reliability test on the 519 paper references we found in our initial search. A group of primary researchers looked at each of these papers in greater detail (9 papers proved unobtainable). Ninety-five papers were accepted by the primary researchers. An independent researcher looked at 58 randomly selected rejected and accepted papers (approx every 10th paper from an alphabetical list of the 519 papers). A 99.4% agreement was recorded with the original assessments. This high level of agreement gives us considerable confidence in our acceptance/rejection decisions.

(B) Independent assessment: We performed a final validation exercise on the 95 'accepted papers'. An independent expert in motivation in Software Engineering recorded how each paper addressed our research questions. Again there was a high level of agreement between the primary researchers and the independent expert (99.8%), and any disagreements were discussed. There were only three papers that could not be agreed on, and these went to arbitration with a third, independent researcher who determined whether the papers should be included and how each study addressed our research question(s). This process resulted in 100% agreement. Three of the accepted papers

were rejected as a result of this exercise, leaving 92 papers for inclusion.

3. Results - background

3.1. Type of study

Fig. 1 shows that out of the 92 studies, 86% are empirical, i.e. findings are based on direct evidence or experiment. The 11% theoretical or conceptual studies are based on an understanding of the field from experience and reference to other related work. There are a small number of studies (3%) that are either reviews of the literature or secondary studies, where empirical work is re-examined.

Data collection methods used in the empirical studies include: surveys and questionnaires, field studies, structured and semi-structured interviews (face-to-face and by telephone), analysing results of programming tests, data reviews, case studies, focus groups and controlled experiments.

Out of the 79 studies that are empirically based, only five studies do not include questionnaires. Fig. 2 shows how these data collection methods are divided with 94% (78% + 16%) of the empirical studies employing questionnaire survey instruments.

3.2. Temporal view of publications

Fig. 3 shows that over the last 26 years there is a recent increase in published papers covering Software Engineer characteristics and motivation in Software Engineering.

This recent increase may be a reflection of a growing awareness of the importance of motivation in Software Engineering. Alternatively, this increase may just match a general rise in published papers in Software Engineering.

Table 4 Papers reviewed and validated

Selection Process	# Papers	Papers used in validation
Papers Extracted from Databases	<2,000	n/a
Sift based on Title and Abstract	519	n/a
Papers – full versions available [519–19]	500	(58 papers randomly selected from this set for validation 1)
Papers accepted (by primary researchers)	94	
Papers rejected by independent researcher (validation 1)	93	[1 paper rejected from the 58 paper sample that formed part of the 94 accepted papers]
Papers added by independent researcher (validation 1)	95	[2 papers accepted out of the 58 randomly selected papers that were previously rejected by primary researchers]
Papers rejected in Validation 2 (92 papers remain in our review)	92	All 95 papers assessed and qualitative forms completed by two independent researchers – 3 rejected

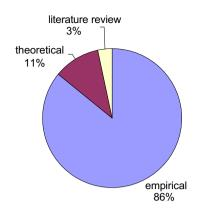


Fig. 1. Types of studies in our accepted papers.

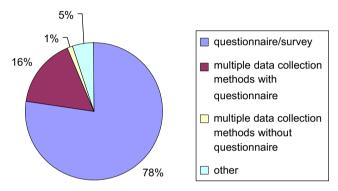


Fig. 2. Data collection methods used in the empirical studies.

3.3. Data sources

Fig. 4 gives a breakdown of where our 92 papers are published. The majority are published by the special interest group on computer personnel research with fewer papers reaching the more widely known journal publications.

3.4. Geographical distribution of papers

A high percentage of the empirical studies in our review are concentrated on work carried out in the USA (56%), as shown in Fig. 5.

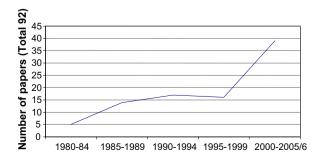


Fig. 3. Number of papers included in the review by 5 year intervals.

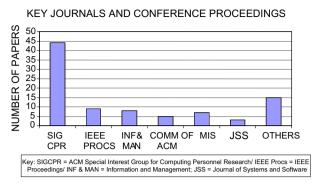


Fig. 4. Publication sources of our included studies.

Seventeen countries are represented, and although the nine global studies involve all continents, countries such as India are not well represented in the literature. It is clear that when we synthesise findings from all the studies we are giving a predominantly Western view of motivation in Software Engineering.

4. Results – motivation in software engineering

This section reports on how the literature represents motivation in Software Engineering. Fig. 6 gives an overview of how our research questions work together to give a comprehensive view of our topic. Citations for the 92 papers included in this section are given in numeric form with a bibliography in Further reading.

By investigating the five research questions in Fig. 6, we aim to gain a broad picture of what the literature is reporting on motivation in Software Engineering. We collected information on Software Engineer characteristics (RQ1) to broaden our understanding of the underlying constructs relating to what (de)motivates Software Engineers to be more/less productive (RQ2). We then took a more in depth view of Software Engineer (de)motivators to uncover areas specific to the Software Engineering task itself (RQ4). To see how motivation is measured and the potential benefits or otherwise of motivating Software Engineers, we researched the external signs of (de)motivated Software Engineers. Finally, we looked at how all aspects of motivation are modelled in the Software Engineering literature (RQ5).

4.1. Do Software Engineers form a distinct occupational group?

Fig. 7 shows that papers fall into three categories when considering whether Software Engineers form a distinct occupational group.

Fig. 7 shows that 76% (54% + 22%) of papers find that Software Engineers do form a distinct occupational group, albeit that in 22% of the cases this is context dependent. However, 24% of papers report that Software Engineers do not form a distinct occupational group and in some contexts this rises to 46% (24% + 22%). Six papers included

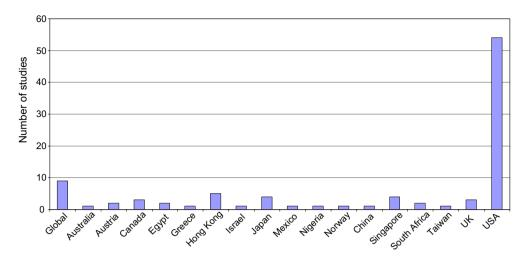


Fig. 5. Countries represented in the empirical studies.

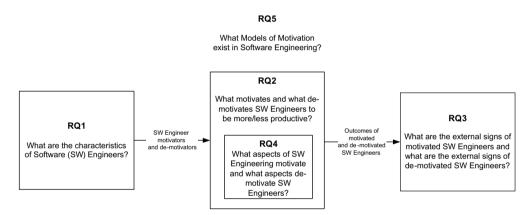


Fig. 6. The relationship between our five Research Questions.

in our software characteristics group of papers do not cover this question and are therefore excluded from this analysis.

The following sub-sections look at each of our research questions in more detail.

4.2. RQ1 – Software Engineer characteristics

Forty-three papers were identified as answering Research Question 1 (RQ1), "What are the characteristics of Software Engineers?"

These 43 papers identify 24 attributes which relate to 'characteristics' of SEs. However a closer inspection shows that these attributes can be structured into three linked categories. The first category contains the 'raw' characteristics of Software Engineers. The second contains factors that control whether or not a particular individual will have those characteristics. The third contains moderators which determine the strength of a characteristic within an individual. Fig. 8 shows how Characteristics, Control Factors and Moderators seem to relate to one another: an individual will have a given *Characteristic* (e.g. need for stability)

depending on their *Control Factors* (e.g. their Myers Briggs Type Index (MBTI) score), and the strength of this characteristic is *Moderated* by contextual factors, such as the country they live and work in. This structure implies a different profile of characteristics for every individual Software Engineer, and that over time, an individual's motivation changes. Both of these implications are consistent with findings in the literature.

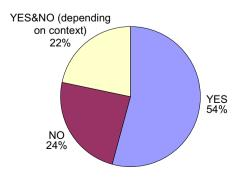


Fig. 7. Do Software Engineers form a distinct group?

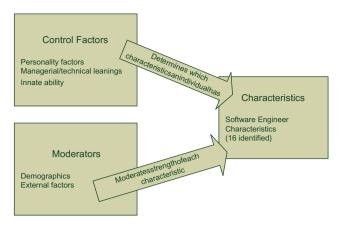


Fig. 8. Determinants of software engineer characteristics.

Using this structure, we have identified 16 'raw' Software Engineer characteristics of which growth oriented, introverted and need for independence are the most cited. The literature often uses the term 'Career Anchor' to describe a person's characteristics. A person's career anchor is (1) his or her self concept of talents and abilities; (2) his or her self concept of basic values; and (3) the individual's evolved sense of motives and needs [40].

Table 5 presents our literature review results for characteristics.

Control Factors relate to an individual's personality, their internal make-up and their strengths and weaknesses.

These control factors seem to determine the existence of various 'raw' characteristics.

Table 6 presents our literature review results for control factors.

Table 6 shows there are many studies that report personality traits of Software Engineers. Our findings suggest that an engineer's personality, career path preference and competencies will control whether each of the 16 characteristics listed in Table 5 form part of his or her make-up.

Moderators are external factors that influence characteristics, for example, environmental conditions, type of work and role are moderators. Our findings suggest that moderators change the strength of a particular Software Engineer characteristic. Table 7 presents our results for moderators.

Finally, Table 7 shows that career stage and culture are often cited in the literature as moderating an engineer's characteristics. To a lesser extent the literature considers that the type of job and the type of organisation will also moderate an engineer's characteristics. This means that these factors are likely to moderate the strength of each characteristic an individual software engineer has.

4.3. Research Question 2

Sixty-two papers answered Research Question 2, "What (de)motivates Software Engineers to be more (less) productive?"

Table 5 Software Engineer characteristics

Ch: Soft	ware Engineer characteristics	Paper references	Frequency (# of studies)
Ch. 1	Need for stability (organisational stability)	[1-5]	5
Ch. 2	Technically competent	[1,3,6–8]	5
Ch. 3	Achievement orientated (e.g. seeks promotion)	[2,9–11]	4
Ch. 4	Growth orientated (e.g. challenge, learn new skills)	[4,7,9,12–17]	9
Ch. 5	Need for competent supervising (e.g. needs respect and appreciation, given a clear job to do and goals)	[2,3,8,18]	4
Ch. 6	Introverted (low need for social interaction)	[12-14,19-22]	7
Ch. 7	Need for involvement in personal goal setting	[14]	1
Ch. 8	Need for feedback (needs recognition)	[14,15]	2
Ch. 9	Need for Geographic stability	[3]	1
Ch. 10	Need to make a contribution (needs worthwhile/ meaningful job)	[3,4,8]	3
Ch. 11	Autonomous (need for independence)	[3-5,11,13,17,22]	7
Ch. 12	Need for variety	[3,5,17,23]	4
Ch. 13	Marketable	[5,17]	2
Ch. 14	Need for challenge	[5,11,17,20]	4
Ch. 15	Creative	[17,24]	2
Ch. 16	Need to be sociable/identify with group/organisation/supportive relationships	[4,8,9,17,25]	5

Table 6 Software Engineer controllers

Con: Controllers	Paper references	Frequency (# of studies)
Con. 1 Personality traits (e.g. introverted, thinking)	[6,10,19,24,26–28]	7
Con. 2 Career paths (managerial/technical)	[3,4,29]	3
Con. 3 Competencies (how good they are at their job)	[6,11,30,31]	4

Table 7 Software Engineer moderators

Mod: Moderators (context)	Paper references	Frequency (# of studies)
Mod. 1 Career stage (age and experience, e.g. apprentice, colleague, mentor, sponsor)	[6,26,32–37]	8
Mod. 2 Culture (relating to different countries)	[2,5,9,13,15,20,25,38]	8
Mod. 3 Job type/role/occupational level	[16,20,39,40]	4
Mod. 4 State of IT profession (a snap shot of an evolutionary process)	[22,37,39,41,42]	5
Mod. 5 Type of organisation (e.g. promotion opportunities/rules) – relating to lifestyle	[4]	1

This section is divided into papers that identify Motivators; De-motivators; and Implementation Factors. Implementation factors are issues that need to be considered when applying motivators and influence the effectiveness of motivators. Table 8 summarises the frequencies of papers relating to motivators.

Table 8 shows that the most frequently cited motivators in the literature are, 'the need to identify with the task' such as having clear goals, a personal interest, understanding the purpose of task, how the task fits in with the whole, having job satisfaction; and working on an identifiable piece of quality work. Having a clear career path and a variety of tasks is also found motivating in several papers.

Table 9 lists the de-motivators found in the literature.

Table 9 shows that poor working conditions and lack of resources are reported as de-motivating in nine separate studies.

The literature reports that to implement the motivators noted in Table 8, factors listed in Table 10 need to be considered. How the job-fits with an individual's needs is considered important in nine separate studies. Here, motivation is viewed as a function of the 'fit' between the individual and the organisational job setting. The concept of 'job-fit' is detailed in the work of social scientist McClelland in [33].

Table 8
RQ2 – motivators in Software Engineering

Motivators	References	Frequency (# of studies)
M. 1 Rewards and incentives (e.g. scope for increased pay and benefits linked to performance)	[7,23,36,43–53]	14
M. 2 Development needs addressed (e.g. training opportunities to widen skills; opportunity to specialise)	[3,7,22,25,43,44,48,49,54–56]	11
M. 3 Variety of work (e.g. making good use of skills, being stretched)	[9–11,25,29,37,43,44,48,50–52,55,57]	14
M. 4 Career path (opportunity for advancement, promotion prospect, career planning)	[3,9,11,25,29,37,43,44,47,48,50–52,55,57]	15
M. 5 Empowerment/responsibility (where responsibility is assigned to the person not the task)	[7,11,44,54,57,58]	6
M. 6 Good management (senior management support, team-building, good communication)	[7,10,18,22,25,37,44,46,48,49,51,53,54,56,59,60]	16
M. 7 Sense of belonging/supportive relationships	[8,10,21,22,25,43-45,49,56,61-64]	14
M. 8 Work/life balance (flexibility in work times, caring manager/employer, work location)	[4,25,43–45,64,65]	7
M. 9 Working in successful company (e.g. financially stable)	[4,44]	2
M. 10 Employee participation/involvement/working with others	[23,33,43,44,49,52,54,58,60,66,67,10,25,49,63,68]	16
M. 11 Feedback	[9,10,20,23,33,37,45,56,67,69]	10
M. 12 Recognition (for a high quality, good job done based on objective criteria – different to M1 which is about making sure that there are rewards available)	[7,8,10,22,23,25,46,48,49,51,54,68]	12
M. 13 Equity	[52,67,70]	3
M. 14 Trust/respect	[8,33,58,70]	4
M. 15 Technically challenging work	[11,22,42,46,48,54,59,64,65,67,68]	11
M. 16 Job security/stable environment	[23,25,43,46–48,50,56,59,71]	10
M. 17 Identify with the task (clear goals, personal interest, know purpose of task, how it fits in with whole, job satisfaction; producing identifiable piece of quality work)	[7–9,11,18,20,22,23,33,47–51,53,54,56,67,68,72]	20
M. 18 Autonomy (e.g. freedom to carry out tasks, allowing roles to evolve)	[7,9–11,33,56,67–69]	9
M. 19 Appropriate working conditions/environment/good equipment/ tools/physical space/quiet	[4,7,47,64,67,73]	6
M. 20 Making a contribution/task significance (degree to which the job has a substantial impact on the lives or work of other people)	[8,9,11,33,48,61]	6
M. 21 Sufficient resources	[25,48]	2

Table 9
RO2 – de-motivators in Software Engineering

De-motivators	References	Frequency (# of studies)
D. 1 Risk	[1]	1
D. 2 Stress	[43,66,69,74,75]	5
D. 3 Inequity (e.g. recognition based on management intuition or personal preference)	[7,43,56,66]	4
D. 4 Interesting work going to other parties (e.g. outsourcing)	[45]	1
D. 5 Unfair reward system (e.g. management rewarded for organisational performance; company benefits based on company rank not merit)	[7,70]	2
D. 6 Lack of promotion opportunities/stagnation/career plateau/boring work/poor job-fit	[37,56,61,76,77]	5
D. 7 Poor communication (feedback deficiency/loss of direct contact with all levels of management)	[7,13,20,39,56]	5
D. 8 Uncompetitive pay/poor pay/unpaid overtime	[7,13,20,56,77,78]	6
D. 9 Unrealistic goals/phoney deadlines	[7,13,23,42,56,77]	4
D. 10 Bad relationship with users and colleagues	[42,51,56,74]	4
D. 11 Poor working environment (e.g. wrong staffing levels/unstable/insecure/lacking in investment and resources; being physically separated from team)	[4,7,10,22,23,56,73,74,79]	9
D. 12 Poor management (e.g. poorly conducted meetings that are a waste of time)	[7,20,22,23,42,47,56,79]	7
D. 13 Producing poor quality software (no sense of accomplishment)	[7,23,56]	3
D. 14 Poor cultural fit/stereotyping/role ambiguity	[42,51,63]	3
D. 15 Lack of influence/not involved in decision making/no voice	[23,56]	2

4.4. Research Question 3

Eighteen papers were identified as answering Research Question 3, "RQ3: What are the external signs or outcomes of (de)motivated Software Engineers?"

Table 11 lists the external signs associated with motivated or de-motivated software engineers, as identified in these 18 papers.

The majority of the studies cited retention as the major outcome of motivated or de-motivated software engineers. Twelve studies showed that motivated engineers tend to stay in their jobs longer than de-motivated engineers. Five studies reported that productivity is affected by motivated/de-motivated engineers.

4.5. Research Question 4

Eighteen papers answered Research Question 4, "What aspects of Software Engineering (de)motivate Software Engineers?"

Table 12 identifies themes based on (de)motivators relating to the Software Engineering activity itself. Factors related to salary or other motivators extraneous to Software Engineering itself have not been included in this analysis. This question is an offshoot of our Research Question

Table 10 RQ2 – implementation factors

Implementation factors	References	Frequency (# of studies)
IMP 1: Job-fit	[12,13,15,22,37,38,63,75,80]	9
IMP 2: Tailoring practices	[11,43,59,62,71,75]	6
IMP 3: Long term/short	[43]	1
term strategies		
IMP 4: Temporal effects	[1,42,56,72,78,81]	6
IMP 5: Individual differences	[5,29,55,56,67]	5

2 that takes a more general view of all motivators found in Software Engineering.

We found comparatively few studies that identified specific tasks that motivate software engineers. A key study in this area is Almstrum [83], who asked the question "What is the attraction to Computing? We have built on some of the themes identified by Almstrum such as benefit, science and experiment.

Table 12.1 shows that only two studies considered what aspects of the lifecycle de-motivated software engineers, both identified the maintenance task.

Similar to our findings relating to Research Question 2; Table 12.2 highlights that five studies found that the degree that an engineer finds aspects of the Software Engineering job motivating on de-motivating will depend on his or her personal job-fit.

4.6. Research Question 5

Seventeen papers were identified as answering Research Question 5, "What models of motivation exist in Software Engineering?"

We searched for models that try to explain how motivation works or why motivation works the way it does. A

External signs of motivated and de-motivated software engineers

C				
External signs	References	Frequency (# of studies)		
Ext 1: Retention	[21,25,32,38,43,45,50, 52,57,62,66,81]	12		
Ext 2: Project delivery time	[16,82]	2		
Ext 3: Productivity	[6,21,58,68,73]	5		
Ext 4: Budgets	[81]	1		
Ext 5: Absenteeism	[50]	1		
Ext 6: Project success	[68]	1		

Table 12 Aspects of Software Engineering that motivate Software Engineers

Motivating aspects of Software Engineering field	References	# of studies
Asp 1: Problem solving (the process of understanding and solving a problem in programming terms)	[10,22,83]	3
Asp 2: Team working	[61,84]	2
Asp 3: Change	[2,11,42,85]	4
Asp 4: Challenge (Software Engineering is a challenging profession and that in itself is motivating)	[22,42,61,65]	4
Asp 5: Benefit (creating something to benefit others or enhances well-being)	[10,61,83]	3
Asp 6: Science (making observations, identifying, describing, engineering, investigating and theorising, explaining a	[77,83]	2
phenomena)		
Asp 7: Experiment (trying something new, experimentation to gain experience)	[55,83]	2
Asp 8: Development practices (Object Oriented, XP and prototyping practices)	[85,86]	2
Asp 9: lifecycle – software development, project initiation and feasibility studies, *maintenance (*also found a de-motivating activity)	[77]	1

breakdown of the themes we identified in the literature is presented in Table 13.

The literature presents a disparate set of models that are mostly hypothesised from theoretical studies and validated through empirical surveys. A commonly cited model of motivation is the Job Characteristics Theory (JCT) Model [26]. The basic tenet of the JCT is that Software Engineers will experience internal motivation and satisfaction if their Growth Need Strength's (GNS) are matched by the Motivational Potential Score (MPS) of the jobs they do. This implies that Software Engineers with low GNS will be sat-

Table 12.1 De-motivating aspects of Software Engineering

	References	# of studies
De-asp 1: Software process/lifecycle – maintenance (note that maintenance was also found motivating under some conditions)	[12,85]	2

Table 12.2 Implementation factors (as in Table 10)

	References	# of studies
Imp 1: Job-fit	[15,20,37,82,85]	5

isfied with low MPS in a job, in much the same way as those with high GNS will need high MPS in a job. Optimum internal motivation and satisfaction is achieved when Software Engineers' GNS's are matched with the appropriate MPS's in a job.

Five papers in our review explicitly build upon the JCT to extend it (e.g. with role ambiguity/conflict and leadership styles), validate it using comparisons with countries outside the USA, such as Japan, or enhance it, e.g. looking at employment fit (which is similar to job-fit, but includes working conditions). A further five papers presented models that focus on job satisfaction, which is an element of the JCT and is therefore linked to motivation. For example, Santana and Robey [56] suggest that managerial, team member or self-control of tasks influences the level of job satisfaction felt by an employee.

Three papers explicitly investigate the motivation of open source developers. Hertel et al. [87] considers whether two social science models (one focusing on voluntary action and one focusing on small teams) adequately explain OSS developers' motivation. Li et al. [59] focuses on leadership styles, and Roberts et al. [88] investigates the relationship between intrinsic, extrinsic and internalised extrinsic motivators.

Two papers focus on job or employment fit of some kind. For example, [89] focuses on validating an instrument

Table 13 Models of motivation in Software Engineering

	References	Frequency (# of studies)
Explicit models of motivation		
Mod 1: Job Characteristics Theory Model (JCT) of Software Engineer	[14,15,89–91]	5
(SE) motivation (development, enhancement or validation)		
Mod 2: Models of leadership influence on SE motivation	[7,59,91]	3
Mod 3: Models of open source developer SE Motivation	[59,87,88]	3
Mod 4: Model of task design influence on SE motivation	[67]	1
Mod 5: Model of career progression influence SE on motivation	[60]	1
Implicit Models of motivation		
Rel 1: Models focussing on Software Engineer job satisfaction	[50,52,53,56,62]	5
Rel 2: Model drawing on expectancy theory, goal-setting theory, and organizational behaviour specific to the software development process	[92]	1
Rel 3: Social support influence on Software Engineer turnover	[62]	1

to measure employment arrangement fit. This reflects findings from other literature identified under RQ1 where the influence of career anchor is highlighted. In addition, RQ4 identifies job-fit as being a (de)motivator for SEs.

5. Discussion

In this section, we discuss how the literature in our systematic literature review assists us to understand the underlying constructs of motivation in Software Engineering. Fig. 9 shows our enhanced understanding of our research topics introduced in Fig. 6.

5.1. Software engineers as a homogeneous occupational group

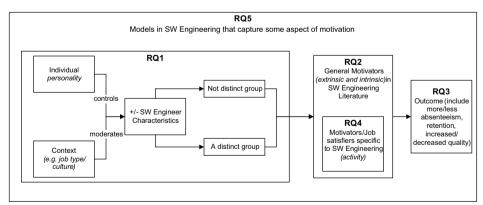
Fig. 9 shows that the literature is divided as to whether Software Engineers form a distinct occupational group. However, the majority of included studies support the idea that these practitioners do form a recognisable group with similar needs. This view is consolidated in the many studies from Couger, Zawacki and colleagues, e.g. [17,9,20,16,8,10,11,13,14,5,12,15] based on a comparison of job perceptions and needs of more than 6000 people from both Software Engineers [Data Processors/IT professionals] and the general public. These studies reported that Software Engineers found their work less meaningful and rated their jobs less favourably than other professionals. Their need to interact with others was negligible. Software Engineers displayed very high growth needs and were concerned about learning new technology. Myers [36] refined the studies of Couger and Zawacki and colleagues to show that although Software Engineers formed a distinct group, they varied among themselves by job type. More recent work that presents Software Engineers as a distinct group include: [29,6,24,43,18,39].

However, several studies take a contrary view. For example, Ferratt and Short [22,23] found that Software Engineering employees and non-Software Engineering Employees [IS and non-IS employees] could be motivated equally using the same underlying constructs. Im and Hartman [28] although disputing Ferratt and Short's [22] methodology, supported their outcome. More recent work that presents Software Engineers as a group that cannot be distinguished from other occupations when considering motivation include [21,41].

These mixed findings from the 1980s to today lead us to conclude that whether or not software engineers form a homogeneous group with similar motivational needs depends on their individual context.

5.2. RQ1 – Software Engineer characteristics

The 43 papers that cover this question provide us with a broad picture of Software Engineer characteristics. As these characteristics are based on studies from different countries, practitioner roles, personality types, organisations, development processes and historical periods, we cannot assume that every characteristic relates to all software engineers. In fact is it clear that this would not be feasible, since some of the characteristics contradict each other. For example, engineers are seen to be sociable yet introverted, needing stability on the one hand and liking a variety of new tasks and challenges on the other. Therefore, to apply these characteristics to any individual we have extracted implicit findings from the papers and identified two new categories: 'moderators' (environmental and demographic influences) and controllers (internal constructs).



Key Results		Definitions
RQ1: What are the characteristics of Software Engineers?	Table 5-7	Extrinsic factors: External to the job practitioners do,
RQ2: What (de)motivates Software Engineers to be more	Table8-10	e.g. work conditions. These factors just maintain
(less) productive?		practitioners in their jobs [1]
RQ3: What are the external signs or outcomes of	Table 11	Intrinsic factors: Primary determinant of motivation
(de)motivated Software Engineers?		and satisfaction. Related to Job itself, e.g. work itself,
RQ4: What aspects of Software Engineering (de)motivate		recognition, achievement [1]
Software Engineers?	Table 12	Personality: more or less permanent characteristics
RQ5: What models of motivation exist in Software		of an individual's state of being, (e.g. shy, extrovert,
Engineering?	Table 13	conscientious) [7].

Fig. 9. Model of motivation in Software Engineering. See above-mentioned references for further information.

We do not report on the cognitive aspects of a Software Engineer's personality which go beyond the scope of this study. However, we note that cognitive processes and personality traits need to be considered and understood as these internal constructs will determine an individual's set of characteristics. As Chelsom et al. [7] note, the differences in people's personality are greater than the similarities, and "we cannot ignore the significance of individuality". The literature also shows that external factors such as career stage and culture need to be considered as these will 'moderate' the strength of each characteristic.

The characteristics cited most often in the literature are the need for growth and independence. The need for growth may be due to the engineer's internal make-up, and/or the need be 'marketable' (another characteristic) and keep up with the fast changing technology. The need for independence is possibly linked to the type of person attracted to Software Engineering that is sometimes seen as a creative task that is not helped by overbearing management.

Many of the characteristics we identify reflect the findings and views of Couger and Zawacki [9]. This is not surprising as their job diagnostics survey for data processing personnel (JDS/DP) has been used in several of the papers included in our literature review, e.g. [16,8,10,13,11,14,12,15].

We have extracted from the literature a more structured view of the findings concerning SEs characteristics, noting that the characteristics of any one individual depend on controllers, such as personality trait and moderators such as career stage.

5.3. RQ2 – what motivates Software Engineers?

The 62 papers that answer this question create a list of 21 different motivators. The most frequently cited motivators in the literature are, 'the need to identify with the task' such as having clear goals, a personal interest, understanding the purpose of a task, how it fits in with the whole, having job satisfaction; and working on an identifiable piece of quality work. Having a clear career path and a variety of tasks is also found motivating in several papers. The literature suggests it is important to involve the engineer in decision making, and to participate and work with others, which appears to go against characteristics of independence and introversion which are cited in many papers. When looking at what Software Engineering activities motivate Software Engineers we need to consider that some of the findings might not apply today. For example, we have listed Object Oriented Design as a motivator that is reported as meeting a growth need in engineers. However, as this finding was reported in the 1990s, it may be that this fulfilled a growth need only because Object Oriented Design was a new skill at the time – this may no longer apply today. This is just one example of how a motivator may be context specific, relating to time, role, culture, experience, age, individual characteristic etc.

An aspect of Software Engineering found both motivating and de-motivating is the maintenance task. This could

be due to several factors. For example this evolutionary phase of software development can consume between 40% and 80% of software costs. If it is the dominant activity within a group, then it may attract the recognition and challenges associated with motivation. Alternatively, as approximately 60% of maintenance tasks are in fact enhancements [25] this might also be regarded as problem solving and challenging. Finally, bug-fixing may be regarded as motivating if the right person is given the job, i.e. the job-fit is right.

5.3.1. Software Engineer de-motivators

To give a balanced view, we also recorded what the literature reports on Software Engineer de-motivators. Working conditions and lack of resources are reported as de-motivating in nine separate studies. These are classed as hygiene factors by Herzberg and Mausner [27], who developed the hygiene-motivator theory in the 1950s. This theory asserts that removing the de-motivator will not necessarily translate to motivating employees. It will simply maintain practitioners in their job and avoid dissatisfaction. Salary or rewards are an exception to this rule; a good salary can be motivating in unstable environments and early in an engineer's career, although salary is usually considered a hygiene factor.

5.3.2. Motivating and de-motivating factors

Finding a factor to be both motivating and de-motivating might be due the temporal effects of motivation as highlighted by Maslow's (1954) [32] hierarchy of needs theory. What might motivate someone in the early stages of their career may end up de-motivating them in the latter stages of their career. For example, the newly recruited Software Engineer could be highly motivated by job security and close supervision, whereas these same factors, especially close supervision, could turn out to be de-motivating to a seasoned Software Engineer. An experienced Software Engineer is more likely to be motivated by challenges, opportunities for recognition and autonomy.

5.4. RQ3 – the outcomes of motivating software engineers

Considering the large body of work on motivation, very little work covers the tangible benefits or outcomes of motivating engineers. Eighteen studies were found in this category (RQ3), where most dealt with turnover and absenteeism. Turnover and absenteeism focus on the likelihood of an individual staying in a particular job. As measures of motivation therefore they suffer from being a management and organisational view of motivation, i.e. they consider motivation from an organisation's perspective. We found little work that focused on understanding or measuring an individual's motivation to stay in Software Engineering as a profession.

Also, very few studies considered productivity improvements or increase in quality. This is possibly due to the difficulty in measuring motivation and associating motivation with actual output. Also the themes of turnover and absen-

teeism are part of the JDS/DP [9] – a survey used by many of the studies included in this review.

5.5. RQ4 – what is motivating about Software Engineering

Although this review takes in a large range of studies relating to Software Engineering, only a very small proportion identify what is specifically motivating about this field. When looking at answers to RQ2 (Table 8) for instance, most of the motivators could apply to many professions.

The literature identifies Software Engineering as a challenging profession and often links challenge to change, as noted in [83] "the reason for challenge is the pace of change of the field and the effort it took to keep pace with the changes. ... If you just want to learn something and do it for the rest of your life.... you do not want to go into IT". Challenge also relates to 'technical' challenges (not just coping with change).

Learning, exploring new techniques and problem solving would also appear to be motivating tasks,. 'Benefit' is a category identified by Almstrum [83] and is supported in the work of [83,88,59], where the three different studies show Software Engineers are motivated by "creating something that will benefit others"; "the usefulness in supporting other areas/fields"; and creating something that is "of value to the user".

As observed above, we found little work that explicitly focused on Software Engineering as a profession, and hence considering why Software Engineers remain in Software Engineering (even if they change jobs).

5.6. RQ5 – modelling motivation in Software Engineering

We aimed to synthesise the findings on how motivation in software engineering is modelled in the literature. However, we found it very difficult to combine all the models as they tend to cover general aspects of motivation, have few commonalities and only partially cover the Software Engineering domain. exception to this is found in the recurring theme of models based on the Job Characteristics Theory (JCT) (Hackman and Oldman, 1976) and the JDS/DP [9].

The results from RQ5 though difficult to assimilate fall into one of three camps: those that use and adapt the JCT model and the JDS/DP e.g. to add leadership considerations, those that try to provide an alternative to the JCT approach, and those that take a totally different approach (e.g. using small-team theories to explain Open Source Development).

According to Couger and Zawacki [9], the JCT (Hackman and Oldman, 1976) was found useful for management in Software Engineering to analyse individual patterns of motivation. Couger and Zawacki augmented the underlying constructs of this model in the Job Diagnostics Survey for Data Processing Personal (JDS/DP) to provide a richer picture of how growth need strength (GNS) relates to Motivation Potential Score (MPS) in a given job.

Literature that uses the JDS/DP generally aims to validate the theory in different national cultural contexts and often uses the USA as the benchmark. It is helpful for cross-comparisons to use the same instrument with other professions and between and within given roles, showing the strength of feeling for certain needs and identifying differences and similarities. However, the JDS/DP comprises a tick list of factors, and so studies based on the JDS/DP will only be able to comment on motivating factors contained within the instrument rather than unearth any new motivators or emerging trends. The nature of the Software Engineer's job has changed considerably since the JDS/DP was first devised, and so it is questionable as to whether or not it is as applicable as it used to be.

We have not found a definitive model of motivation in Software Engineering that adequately captures the motivators and de-motivators we found in answer to RQ4, "What aspects of Software Engineering (de)motivate Software Engineers?", nor the other facets of Software Engineer characteristics and motivation reported through RQs1–3.

6. Limitations

6.1. Completeness

We have conducted a very thorough review of the literature eliciting work from 70 different authors including some secondary studies (where we used the reference in the primary study to lead to another study). We note however that with the increasing number of works in this area we cannot guarantee to have captured all the material in this area.

Another area of concern is that few studies have been published on motivation in Software Engineering in countries such as India that are increasingly involved in Software Engineering [45], suggesting that we cannot present a global view of this area. This is not a limitation of our approach, but a reflection of the limitations imposed on us by the available research in this area.

6.2. Potential Bias

The studies included in this review have undergone a thorough selection process that involved several researchers cross-checking the completeness of searches and validating the suitability of each study for inclusion. However, as there is a systematic bias in the way the research is conducted in many of the included studies (often based on convenience samples) we note that our results may not be representative of the population of Software Engineers. Also, as the studies emanate mainly from work carried out in the West, we cannot generalize our results.

6.3. Data synthesis

Different countries, eras in Software Engineering and Software Engineer roles have been grouped together in order to identify themes that answer our research questions. However, there is a suggestion in some of the literature that different roles are associated with different motivational needs and characteristics. By grouping all roles together, we may have lost some of this detail. In this review the term 'Software Engineer' encapsulates a multitude of roles in software engineering as we include all practitioners who are directly involved in producing software. We were necessarily guided by the literature in this respect which rarely defined or differentiated individual practitioner roles, but we are also aware that job titles and responsibilities have changed over the time period covered by the review, e.g. in the mid 1980s the job title 'programmer/analyst' was common, whereas by the early 1990s people were referred to as 'software engineers'. We do not discuss the many, changing and expanding roles in Software Engineering here as this goes beyond the scope of this paper.

We may also have lost some of the detail of changes over time by grouping all papers together by theme and ignoring the date of publication in the rage of 1980–2006. For example, it could be that the changing profile of SE has affected motivational factors; however the number of papers published from the year 2000 onwards (39) represent a large portion (42%) of the overall 92 papers. So we have a sample of papers that are more representative of current trends than those in say 1980's (that include 19 papers (or 20%) for the whole decade). When we aggregate our themes the reported frequencies need to be treated with caution.

7. Further research

This review has raised many questions that would benefit from further research. For example, whether Software Engineers form a distinct occupational group remains largely unresolved, and is a subject in need of further study. It would also be useful to look at how motivational factors link to an individual's specific career stage or specific role, and whether motivational factors change over time, e.g. do the findings of studies conducted in the 1980s reflect the studies conducted more recently? In addition, further work is needed to develop a definitive model of motivation in software engineering.

8. Conclusions

Our findings suggest an increasing awareness of motivation in Software Engineering since about 1995, as compared to the previous 15 years. Most of the studies in this area rely on the use of questionnaires, with 16% using multiple data collection methods and only 1% using multiple methods without questionnaire. Over half of the studies (54) were conducted in the USA. In addition, the majority of papers were published in the Proceedings of SIGCPR Computer Personnel Research rather than mainstream Software Engineering conferences

or journals. Notwithstanding this, the 92 papers in our systematic literature review provide a broad understanding of the research conducted into what has motivated Software Engineers in 16 different countries over the past 26 years.

Mixed findings in the literature lead us to conclude that whether software engineers form a homogeneous group with similar needs depends on their individual context. Building on the work reported, we have structured the SE characteristics investigated in the literature into three related categories: 'raw' characteristics, moderators and controllers. Whether or not an individual has a particular characteristic depends on certain controllers, and how strong this characteristic is depends on the moderators.

The literature cites 21 different motivators for Software Engineers. The most frequently cited ones are, 'the need to identify with the task' such as having clear goals, a personal interest, understanding the purpose of a task, how it fits in with the whole, having job satisfaction; and working on an identifiable piece of quality work. However some factors are identified as being both motivators and de-motivators. It may be possible to account for this by considering the career stage of the individual.

Turnover and absenteeism are the most cited outcomes of (de)motivated engineers (may be because these are mentioned in the JDS/DP). We found little work that focused on understanding or measuring an individual's motivation to stay in Software Engineering as a profession.

Learning, exploring new techniques and problem solving appear to be motivating aspects of SE. However little work has focused on the specific nature of Software Engineering itself, or of the impact of the changing environment in which Software Engineering is conducted.

Although we found a variety of models of motivation in Software Engineering in the literature, no model considered all the identified factors in our list of motivators, moderators, controllers and implementers. Neither did any of the models focus on the nature of the SE's job itself such as the reliance on tools or programming languages, the logical nature of problem solving, use of creativity, complex problem solving, and so on. Yet 'the job itself' continues to be the principal motivator. Therefore, considering the changes in what the job demands, in terms of new skills and communicating with many different stakeholders, there appears to be a gap in defining what exactly it is about 'the job' that motivates engineers.

It is clear from the literature that there is a need for a comprehensive model of motivation in Software Engineering that includes what is particularly motivating about the job itself. We also need a better way to measure motivation, as basing it on turnover only reflects whether an engineer is motivated to stay in an organisation. It does not shed light on what motivates an individual to stay in the SE profession, to produce better quality software, increase productivity, and use and share skills in the wider Software Engineering community.

Acknowledgments

We thank Dorota Jagielska for helping us pilot this study and David Clover of The Open University for setting up a collaborative website for the project group. This research was supported by the UK's Engineering and Physical Science Research Council, under Grant No. EPSRC EP/D057272/1.

References

- [1] N. Baddoo, T. Hall, Motivators of software process improvement: an analysis of practitioners' views, Journal of Systems and Software 62 (2) (2002) 85–96, Elsevier Science Inc.
- [2] K.M. Bartol, D.C. Martin, Managing information systems personnel: a review of the literature and managerial implications, MIS Quarterly 6 (Special Issue) (1982) 49–70.
- [3] S. Beecham, N. Baddoo, et al., Protocol of a Systematic Literature Review of Motivation in Software Engineering, Technical Report No. 452 School of Computer Science, Faculty of Engineering and Information Sciences, University of Hertfordshire, 2006.
- [4] B.W. Boehm, Engineering Economics, Prentice-Hall, Inc., Englewood Cliffs, 1981.
- [5] J.M. Burn, J.D. Couger, et al., Motivating IT professionals. The Hong Kong challenge, Information & Management 22 (5) (1992) 269–280.
- [6] L.F. Capretz, Personality types in software engineering, International Journal of Human Computer Studies 58 (2) (2003) 207–214. Academic Press.
- [7] J.V. Chelsom, A.C. Payne, and L.R.P. Reavill, Management for Engineers, Scientists and Technologists, second ed., 2005.
- [8] D.J. Couger, S.C. Mcintyre, Motivation norms of knowledge engineers compared to those of software engineers, Journal of Management Information Systems 4 (3) (1987) 82–93.
- [9] D.J. Couger, R.A. Zawacki, Motivating and Managing Computer Personnel, John Wiley & Sons, 1980.
- [10] D.J. Couger, Motivators vs. demotivators in the IS environment, Journal of Systems Management 39 (6) (1988) 36-41.
- [11] J.D. Couger, Comparison of motivating environments for programmer/analysts and programmers in the US, Israel and Singapore, System Sciences. Vol. IV: Emerging Technologies and Applications Track, in: Proceedings of the Twenty-Second Annual Hawaii International Conference on 4, 1989, pp. 316–323.
- [12] J.D. Couger, Comparison of motivation norms for programmer/ analysts in the Pacific Rim and the U.S., International Journal of Information Systems 1 (3) (1992) 16–30.
- [13] J.D. Couger, H. Adelsberger, Environments: Austria compared to the United States, SIGCPR Comput. Pers. 11 (4) (1988) 13–17. ACM Press.
- [14] J.D. Couger, H. Adelsberger, et al., Commonalities in motivating environments for programmer/analysts in Austria, Israel, Singapore, and the U.S.A, Information & Management 18 (1) (1990) 41–46.
- [15] J.D. Couger, A. Ishikawa, Comparing motivation of Japanese computer personnel versus these of the United States, System Sciences, vol. IV, in: Proceedings of the Twenty-Eighth Hawaii International Conference on 4, 1995, pp. 1012–1019.
- [16] J.D. Couger, S.C. McIntyre, Motivating norms for artifical intelligence personnel, in: Proceedings of the Twentieth Hawaii International Conference on System Sciences. Hawaii Int. Conf. Syst. Sci., 4 (1987) 370.
- [17] J.D. Couger, R.A. Zawacki, What motivates DP professionals? Datamation 24 (9) (1978) 116.
- [18] D.P. Darcy, M. Ma, Exploring Individual Characteristics and Programming Performance: Implications for Programmer Selection, International Conference on System Sciences, in: HICSS'05, Pro-

- ceedings of the 38th Annual Hawaii (03–06 January), University of Maryland, College Park, 2005, pp. 314a–314a.
- [19] T. Demarco, T. Lister, Peopleware Productive Projects And Teams, Dorset House, 1999.
- [20] J.E. Dittrich, J. Daniel Couger, et al., Perceptions of equity, job satisfaction, and intention to quit among data processing personnel, Information & Management 9 (2) (1985) 67–75.
- [21] H.G. Enns, T.W. Ferratt, et al., Beyond stereotypes of IT professionals: implications for IT HR practices, Communications of the ACM 49 (4) (2006) 106–109.
- [22] T.W. Ferratt, L.E. Short, Are information systems people different: an investigation of motivational differences, Management Information Systems Quarterly 10 (4) (1986) 377–387.
- [23] T.W. Ferratt, L.E. Short, Are information systems people different? An investigation of how they are and should be managed, Management Information Systems Quarterly 12 (3) (1988) 427–443.
- [24] A.I. Garza, S.E. Lunce, et al., Career anchors of Hispanic information systems professionals, in: Proceedings – Annual Meeting of the Decision Sciences Institute, Decision Sciences Institute, 2003, pp. 1067–1072.
- [25] R. Glass, Facts and Fallacies of Software Engineering, Addison-Wesley, Boston, USA, 2003.
- [26] J.R. Hackman, G.R. Oldman, Motivation through the design of work: Test of a Theory, Academic Press, New York, 1976.
- [27] F. Herzberg, B. Mausner, et al., The Motivation to Work, second ed., Chapman & Hall, London, 1959.
- [28] J.H. Im, S. Hartman, Rethinking the issue of whether IS people are different from non-IS people, MIS Quarterly 14 (1) (1990) 1–2, JSTOR.
- [29] H. Kandeel, K. Wahba, Competency models for human resource development: case of Egyptian software industry. Managing Information Technology in a Global Environment. Information Resources Management Association International Conference, 2001, pp. 117– 121
- [30] B. Kitchenham, Procedures for Performing Systematic Reviews, Keele University and National ICT Australia Ltd, 2004, pp. 1–28.
- [31] B. Kitchenham, E. Mendes, et al., A Systematic Review of Cross- vs. Within-Company Cost Estimation Studies, EASE 2006 10th International Conference on Evaluation and Assessment in Software Engineering: Keele University, Staffordshire, UK, 2006, pp. 89–98.
- [32] A. Maslow, Motivation and Personality, Harper & Row, New York, 1954
- [33] D.C. McClelland, Power: The Inner Experience, Irvington press, New York, 1975.
- [34] S. McConnell, Problem programmers, Software, IEEE 15 (2) (1998) 126–128, 127.
- [35] MOMSE(CFS), Modelling motivation in software engineering Case for Support. (EPSRC Proposal, EPSRC Reference: EP/D057272/1), 2005.
- [36] M.E. Myers, The information systems profession and the information systems professional fit or misfit? in: A.L. Lederer (Ed.), Proceedings of the 1992 ACM SIGCPR conference on computer personnel research Cincinnati, Ohio, 1992, 350–351.
- [37] J.D. Procaccino, J.M. Verner, et al., What do software practitioners really think about project success: an exploratory study, Journal of Systems and Software 78 (2) (2005) 194–203, Elsevier Inc., New York, NY 10010, United States..
- [38] ProjectLink, Motivation House. Available from: http://www.project-link.co.uk/whoweworkfor.htm, accessed 2006.
- [39] S. Ramachandran, S.V. Rao, An effort towards identifying occupational culture among information systems professionals, in: Proceedings of the 2006 ACM SIGMIS CPR conference on computer personnel research: Forty four years of computer personnel research: achievements, challenges & the future, ACM Press, Claremont, California, USA, 2006, pp. 198–204.
- [40] E.H. Schein, Career anchors revisited: implications for career development in the 21st century, Academy of Management Executive 4 (10) (1996) 80–88.

- [41] D.C. Smith, H.L. Speight, Antecedents of turnover intention and actual turnover among information systems personnel in South Africa, in: Proceedings of the 2006 ACM SIGMIS CPR conference on computer personnel research: Forty four years of computer personnel research: achievements, challenges & the future, ACM Press, Germany, 2006, pp. 123–129.
- [42] Standish Report, Standish Group Chaos Report from URL http:// www.scs.carleton.ca/~beau/PM/Standish-Report.html, 1995.
- [43] F.R. Tanner, On motivating engineers, Engineering Management Conference, 2003. IEMC'03. Managing Technologically Driven Organizations, The Human Side of Innovation and Change (2003) 214–218
- [44] J.L. Wynekoop, D.B. Walz, Revisiting the perennial Question: are IS People Different? The Database for Advances in Information Systems 29 (2) (1998) 62–72.
- [45] E. Yourdon, Outsource Competing in the Global Productivity Race, 2005.

Further reading

Numeric references for the 92 studies included in Systematic Literature Review (Section 4).

- R. Agarwal, P. De, T.W. Ferratt, Explaining an IT professional's preferred employment duration: Empirical tests of a causal model of antecedents, Proceedings of the ACM SIGCPR Conference (2002) 14–24
- [2] J.M. Burn, L.C. Ma, E.M. Ng Tye, Managing IT professionals in a global environment, SIGCPR Comput. Pers 16 (3) (1995) 11–19.
- [3] R.G. Crepeau et al., Career Anchors of Information Systems Personnel, Journal of Management Information Systems 9 (2) (1992) 145–160.
- [4] A.I. Garza, S.E. Lunce, B. Maniam, Career anchors of Hispanic information systems professionals, Proceedings – Annual Meeting of the Decision Sciences Institute (2003) 1067–1072.
- [5] A. Ituma, The internal career: an explorative study of the career anchors of information technology workers, in: Nigeria Proceedings of the 2006 ACM SIGMIS CPR conference on computer personnel research: Forty four years of computer personnel research: achievements, challenges & the future. Claremont, California, USA, 2006: pp. 205–212.
- [6] D.P. Darcy, M. Ma, Exploring Individual Characteristics and Programming Performance: Implications for Programmer Selection. IEEE International Conference on System Sciences, in: HICSS'05, Proceedings of the 38th Annual Hawaii (03–06 January), 2005, pp. 314a–314a.
- [7] S.A. Frangos, Motivated humans for reliable software products, Microprocessors and Microsystems 21 (10) (1997) 605–610.
- [8] T.W. Ferratt, L.E. Short, Are information systems people different: an investigation of motivational differences, Management Information Systems Quarterly 10 (4) (1986) 377–387.
- [9] J.M. Burn, J.D. Couger, L. Ma, Motivating IT professionals, The Hong Kong challenge Information & Management 22 (5) (1992) 269– 280.
- [10] K.R. Linberg, Software developer perceptions about software project failure: a case study, Journal of Systems and Software 49 (2–3) (1999) 177–192.
- [11] S.J. Smits, E.R. McLean, J.R. Tanner, Managing high achieving information systems professionals, in: A.L. Lederer (Ed.), Proceedings of the 1992 ACM SIGCPR Conference on Computer Personnel Research (Cincinnati, Ohio, United States, April 05–07). SIGCPR'92, 1992, pp. 314–327.
- [12] J.D. Couger, Comparison of motivating environments for programmer/analysts and programmers in the US, Israel and Singapore. System Sciences. Vol. IV: Emerging Technologies and Applications Track, in: Proceedings of the Twenty-Second Annual Hawaii International Conference on, vol. 4, 1989, pp. 316–323.
- [13] J.D. Couger, H. Adelsberger, Environments: Austria compared to the United States, SIGCPR Comput. Pers. 11 (4) (1988) 13–17.

- [14] J.D. Couger et al., Commonalities in motivating environments for programmer/analysts in Austria, Israel, Singapore, and the U.S.A, Information & Management 18 (1) (1990) 41–46.
- [15] J.D. Couger, A. Ishikawa, Comparing motivation of Japanese computer personnel versus these of the United States. System Sciences. in: Vol. IV: Proceedings of the Twenty-Eighth Hawaii International Conference on, vol. 4, 1995, pp. 1012–1019.
- [16] J.D. Couger, S.C. McIntyre, Motivating norms for artifical intelligence personnel, in: Proceedings of the Twentieth Hawaii International Conference on System Sciences. Hawaii Int. Conference Syst. Sci., vol. 4, 1987, p. 370.
- [17] M. Sumner, S. Yager, D. Franke, Career orientation and organizational commitment of IT personnel, in: Proceedings of the 2005 ACM SIGMIS CPR Conference on Computer Personnel Research (Atlanta, Georgia, USA, April 14–16). SIGMIS CPR'05, 2005, pp. 75–80.
- [18] R.A. Mata-Toledo, E.A. Unger, Another look at motivating data processing professionals, SIGCPR Comput. Pers. 10 (1) (1985) 1–7.
- [19] L.F. Capretz, Personality types in software engineering, International Journal of Human Computer Studies 58 (2) (2003) 207–214.
- [20] O.E.M. Khalil et al., What motivates Egyptian IS managers and personnel: Some preliminary results, Proceedings of the ACM SIGCPR Conference (1997) 187–192.
- [21] H. Kym, W.-W. Park, Effect of cultural fit/misfit on the productivity and turnover of is personnel, Proceedings of the 1992 ACM SIGCPR conference on Computer personnel research (1992) 184–190.
- [22] F.R. Tanner, On motivating engineers. Engineering Management Conference. IEMC'03. Managing Technologically Driven Organizations: The Human Side of Innovation and Change, 2003, pp. 214–218.
- [23] L. Peters, Managing software professionals, in: IEMC'03 Proceedings. Managing Technologically Driven Organizations: The Human Side of Innovation and Change (IEEE Cat. No. 03CH37502). IEEE, 2003, pp. 61–66.
- [24] J.L. Wynekoop, D.B. Walz, Revisiting the perennial Question: Are IS People Different? The Database for Advances in Information Systems 29 (2) (1998) 62–72.
- [25] E. Jordan, A.M. Whiteley, HRM practices in information technology management Proceedings of computer personnel research conference (SIGCPR) on Reinventing IS: managing information technology in changing organizations: managing information technology in changing organizations. Alexandria, Virginia, United States, 1994, pp. 57–64.
- [26] H.G. Enns, T.W. Ferratt, J. Prasad, Beyond Stereotypes of IT Professionals: Implications for IT HR Practices, Communications of the ACM 49 (4) (2006) 106–109.
- [27] J.E. Moore, Personality characteristics of information systems professionals, in: Proceedings of the 1991 conference on SIGCPR, 1991, p. 140.
- [28] W.C. Miller, J.D. Couger, L.F. Higgins, Comparing innovation styles profile of IS personnel to other occupations. IEEE International Conference on System Sciences, in: HICSS'93, Proceedings of the 26th Annual Hawaii, vol. iv, 1993, pp. 378–386.
- [29] M. Igbaria, G. Meredith, D.C. Smith, Career orientations of information systems employees in South Africa, The Journal of Strategic Information Systems 4 (4) (1995) 319–340.
- [30] H. Kandeel, K. Wahba, Competency models for human resource development: case of Egyptian software industry. Managing Information Technology in a Global Environment. 2001 Information Resources Management Association International Conference. Idea Group Publishing, 2001, pp. 117–121.
- [31] R.T. Turley, J.M. Bieman, Competencies of exceptional and nonexceptional software engineers, Journal of Systems and Software 28 (1) (1995) 19–38.
- [32] R. Agarwal, T.W. Ferratt, Retention and the career motives of IT professionals, in: Proceedings of the ACM SIGCPR Conference, 2000, pp. 158–166.
- [33] P.H. Cheney, Effects of Individual Characteristics, Organizational Factors and Task Characteristics on Computer Programmer Productivity and Job Satisfaction, Information & Management 7 (4) (1984) 209–214.

- [34] C.W. Crook, R.G. Crepeau, M.E. McMurtrey, Utilization of the career anchor/career orientation constructs for management of I/S professionals, SIGCPR Comput. Pers. 13 (2) (1991) 2–23.
- [35] D.K. Goldstein, An updated measure of supervisor-rated job performance for programmer/analysis, in: Proceedings of the ACM SIGCPR Conference on Management of information Systems Personnel (College park, Maryland, United States, April 07–08), 1988, pp. 148–152.
- [36] M.K. Hsu et al., Career satisfaction for managerial and technical anchored IS personnel in later career stages, SIGMIS Database 34 (4) (2003) 64–72.
- [37] R.A. Zawacki, Motivating the IS people of the future, Information systems management (Inf. syst. manage.) 9 (2) (1992) 73–75.
- [38] D.C. Smith, H.L. Speight, Antecedents of turnover intention and actual turnover among information systems personnel in South Africa Proceedings of the 2006 ACM SIGMIS CPR conference on computer personnel research: Forty four years of computer personnel research: achievements, challenges & the future. Claremont, California, USA, 2006, pp. 123–129.
- [39] D.J. Couger, S.C. McIntyre, Motivation Norms of Knowledge Engineers compared to those of Software Engineers, Journal of Management Information Systems 4 (3) (1987/1978) 82–93.
- [40] J.H. Im, S. Hartman, Rethinking the issue of whether IS people are different from non-IS people, MIS Quarterly 14 (1) (1990) 1–2
- [41] M.E. Myers, Motivation and performance in the information systems field: a survey of related studies, SIGCPR Comput. Pers. 13 (3) (1991) 44–49.
- [42] S. Ramachandran, S.V. Rao, An effort towards identifying occupational culture among information systems professionals, in: Proceedings of the 2006 ACM SIGMIS CPR conference on computer personnel research: Forty four years of computer personnel research: achievements, challenges & the future. Claremont, California, USA, 2006, pp. 198–204.
- [43] R. Agarwal, T.W. Ferratt, Crafting an HR strategy to meet the need for IT workers, Communications of the ACM 44 (7) (2001) 58-64.
- [44] R. Agarwal, T.W. Ferratt, Recruiting, retaining, and developing IT professionals: an empirically derived taxonomy of human resource practices, Proceedings of the ACM SIGCPR Conference (1998) 292– 302.
- [45] R. Agarwal, T.W. Ferratt, Enduring practices for managing IT professionals, Communications of the ACM 45 (9) (2002) 73–79.
- [46] N. Baddoo, T. Hall, D. Jagielska, Software developer motivation in a high maturity company: a case study, Software Process: Improvement and Practice 11 (3) (2006) 219–228.
- [47] J.M. Burn, et al., Job expectations of IS professionals in Hong Kong, in: Proceedings of the 1994 ACM SIGCPR Computer Personnel Research Conference on Reinventing IS: Managing information Technology in Changing Organizations: Managing information Technology in Changing Organizations (Alexandria, Virginia, United States, March 24–26, 1994, pp. 231–241.
- [48] A. Garden, Maintaining the spirit of excitement in growing companies, SIGCPR Comput. Pers. 11 (4) (1988) 10–12.
- [49] K. Klenke, K.-A. Kievit, Predictors of leadership style, organizational commitment and turnover of information systems professionals, in: A.L. Lederer (Ed.), Proceedings of the 1992 ACM SIGCPR Conference on Computer Personnel Research (Cincinnati, Ohio, United States, April 05–07). SIGCPR'92, 1992: pp. 171–183.
- [50] B.L. Mak, H. Sockel, A confirmatory factor analysis of IS employee motivation and retention, Information & Management 38 (5) (2001) 265–276.
- [51] F. Niederman, M.R. Sumner, Job turnover among MIS professionals: an exploratory study of employee turnover, in: Proceedings of the 2001 ACM SIGCPR Conference on Computer Personnel Research (San Diego, California, United States), 2001, pp. 11–20.
- [52] C.M. Ridings, L.B. Eder, An Analysis of IS technical career paths and job satisfaction, SIGCPR Comput. Pers. 20 (2) (1999) 7–26.

- [53] J.B. Thatcher, Y. Liu, L.P. Stepina, The role of the work itself: An empirical examination of intrinsic motivation's influence on IT workers attitudes and intentions, in: Proceedings of the ACM SIGCPR Conference, 2002, pp. 25–33.
- [54] A.L.J. LeDuc, Motivation of programmers, SIGMIS Database 11 (4) (1980) 4–12.
- [55] F. Niederman, M. Sumner, Decision paths affecting turnover among information technology professionals, in: Proceedings of the 2003 SIGMIS conference on Freedom in Philadelphia: leveraging differences and diversity in the IT workforce, April 10–12, Philadelphia, Pennsylvania, 2003, pp. 133–142.
- [56] M. Santana, D. Robey, Perceptions of control during systems development: effects on job satisfaction of systems professionals, SIGCPR Comput. Pers. 16 (1) (1995) 20–34.
- [57] A. Garden, Behavioural and organisational factors involved in the turnover of high tech professionals, SIGCPR Comput. Pers. 11 (4) (1988) 6–9.
- [58] R.A. Checchio, Creating a motivating environment in software development. Experience with the Management of Software Projects 1989, in: Proceedings of the Third IFAC/IFIP Workshop, Pergamon, 1990, pp. 81–86.
- [59] Y. Li, et al., Motivating open source software developers: influence of transformational and transactional leaderships Proceedings of the 2006 ACM SIGMIS CPR conference on computer personnel research: Forty four years of computer personnel research: achievements, challenges & the future. Claremont, California, USA, 2006, pp. 34-43.
- [60] S.J. Smits, E.R. McLean, J.R. Tanner, A longitudinal study of I/S careers: synthesis, conclusion, and recommendations, in: Proceedings of the 1997 ACM SIGCPR Conference on Computer Personnel Research (San Francisco, California, United States, April 03–05, 1997, pp. 36–48.
- [61] E.S. Andersen, Never the twain shall meet: exploring the differences between Japanese and Norwegian IS professionals, in: Proceedings of the 2002 ACM SIGCPR Conference on Computer Personnel Research (Kristiansand, Norway, May 14–16). SIGCPR'02, 2002, pp. 65–71.
- [62] P.C. Lee, The social context of turnover among information technology professional, in: Proceedings of the 2002 ACM SIGCPR Conference on Computer Personnel Research (Kristiansand, Norway, May 14–16), 2002, pp. 145–153.
- [63] M.F. Reid, et al., Affective commitment in the public sector: the case of IT employees Proceedings of the 2006 ACM SIGMIS CPR conference on computer personnel research: Forty four years of computer personnel research: achievements, challenges & the future. Claremont, California, USA, 2006, pp. 321–332.
- [64] E. Richens, HR strategies for IS professionals in the 21st century, Proceedings of the ACM SIGCPR Conference (1998) 289–291.
- [65] A.W. Morales, Salary survey 2005, Software Development 13 (11) (2005) 32–42.
- [66] J.E. Dittrich, J. Daniel Couger, R.A. Zawacki, Perceptions of equity, job satisfaction, and intention to quit among data processing personnel, Information & Management 9 (2) (1985) 67–75.
- [67] S.E. Gambill, W.J. Clark, R.B. Wilkes, Toward a holistic model of task design for IS professionals, Information and Management 37 (5) (2000) 217–228.
- [68] J.D. Procaccino et al., Journal of Systems and Software 78 (2) (2005) 194–203.
- [69] P. Carayon, et al., Job characteristics and quality of working life in the IT workforce: the role of gender, in: Proceedings of the 2003 SIGMIS Conference on Computer Personnel Research: Freedom in Philadelphia–Leveraging Differences and Diversity in the IT Workforce (Philadelphia, Pennsylvania, April 10–12), 2003, pp. 58–63.
- [70] R. Agarwal, T.W. Ferratt, Toward understanding the relationship between IT human resource management systems and retention: An empirical analysis based on multiple theoretical and measurement approaches, in: Proceedings of the ACM SIGCPR Conference, 2002, pp. 126–138.

- [71] M.K. Hsu et al., Perceived career incentives and intent to leave, Information & Management 40 (5) (2003) 361–369.
- [72] H.I. Rubin, E.F. Hernandez, Motivations and behaviors of software professionals Proceedings of the ACM SIGCPR conference on Management of information systems personnel, College park, Maryland, United States, 1988, pp. 62–71.
- [73] K. Honda, et al., Research on work environment for software productivity improvement, in: Proceedings of COMPSAC 85. The IEEE Computer Society's Ninth International Computer Software and Applications Conference (Cat. No. 85CH2221-0). IEEE Comput. Soc. Press., 1985, pp. 241–248.
- [74] Y. Fujigaki, Stress analysis of software engineers for effective management. Human Factors in Organizational Design and Management – III, in: Proceedings of the Third International Symposium, North-Holland, 1990, pp. 255–258.
- [75] A.C. Nelson, C. LeRouge, Self esteem: moderator between role stress fit and satisfaction and commitment? in: Proceedings of the 2001 ACM SIGCPR Conference on Computer Personnel Research (San Diego, California, United States), 2001, pp. 74– 77
- [76] P.C. Lee, Career plateau and professional plateau: impact on work outcomes of information technology professionals. SIGCPR Comput. Pers. 20, 4 (August), 2002, pp. 25–38.
- [77] M.R. Tanniru, S.M. Taylor, Causes of turnover among data processing professionals – some preliminary findings, in: Proceedings of the Eighteenth Annual ACM SIGCPR Computer Personnel Research Conference (Washington, D.C., United States, June 04– 05), 1981, pp. 224–247.
- [78] E.R. McLean, S.J. Smits, J.R. Tanner, The importance of salary on job and career attitudes of information systems professionals, Information and Management 30 (6) (1996) 291–299.
- [79] S.A. Thomas, S.F. Hurley, D.J. Barnes, Looking for the human factors in software quality management, in: 1996 International Conference on Software Engineering: Education and Practice (SE:EP'96), 1996, p. 474.
- [80] J.D. Couger, Comparison of motivation norms for programmer/ analysts in the Pacific Rim and the U.S., International Journal of Information Systems 1 (3) (1992) 16–30.

- [81] J.D. Couger, Motivators vs. demotivators in the IS environment, Journal of Systems Management 39 (6) (1988) 36-41.
- [82] K.M. Bartol, D.C. Martin, Managing Information Systems Personnel: A Review of the Literature and Managerial Implications, MIS Quarterly 6 (Special Issue) (1982) 49–70.
- [83] V.L. Almstrum, What is the attraction to computing? Communications of the ACM 46 (9) (2003) 51–55.
- [84] J.J. Baroudi, M.J. Ginzberg, Impact of the technological environment on programmer/analyst job outcomes Communications of the ACM 29 (6) (1986) 546–555.
- [85] D. Lending, N.L. Chervany, The changing systems development job: a job characteristics approach, in: Proceedings of the 1997 ACM SIGCPR Conference on Computer Personnel Research (San Francisco, California, United States, April 03–05, 1997, pp. 127–137.
- [86] K. Mannaro, M. Melis, M. Marchesi, Empirical Analysis on the Satisfaction of IT Employees Comparing XP Practices with Other Software Development Methodologies, Lecture Notes in Computer Science (2004) 166–174.
- [87] S. Hertel, S. Niedner, G. Hermann, Motivation of software developers in Open Source projects: an Internet-based survey of contributors to the Linux kernel, Research Policy 32 (2003) 1159–1177.
- [88] J. Roberts, I. Hann, S. Slaughter, Understanding the motivations, participation and performance of Open Source Software developers: a longitudinal study of the Apache projects. Carnegie Mellon University Working Paper, 2004.
- [89] T.W. Ferratt, H.G. Enns, J. Prasad, Instrument Validation for Investigating a Model of Employment Arrangement Fit for IT Professionals, in: Proceedings of the ACM SIGMIS CPR Conference, 2003, pp. 168–178.
- [90] T.W. Ferratt, H.G. Enns, J. Prasad, Employment arrangement fit for IT professionals: An examination of the importance of fit components, Proceedings of the ACM SIGMIS CPR Conference (2004) 25–29.
- [91] D.K. Goldstein, J.F. Rockart, An Examination of Work-related Correlates of Job Satisfaction in Programmer/Analysts, MIS Quarterly 8 (2) (1984) 103–115.
- [92] R.H. Rasch, H.L. Tosi, Factors affecting software developers' performance: an integrated approach, Management Information Systems Quarterly 16 (3) (1992) 395–413.